



RICHMOND**TIMES >** Primary

Primary 1-2

Primary 3-4

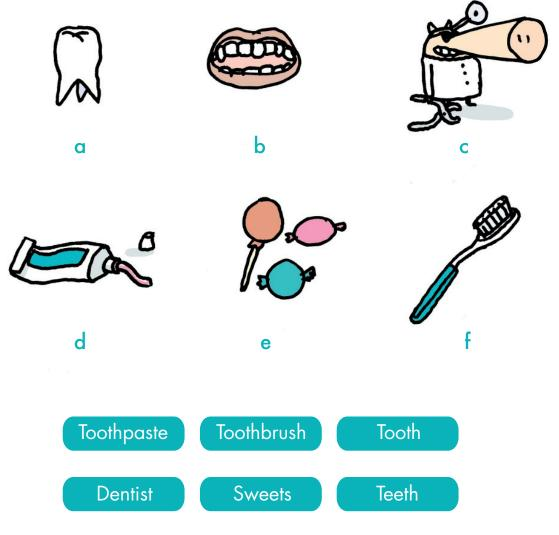
Primary 5-6



Freddy the Piggy The Dentist.

1 Vocabulary

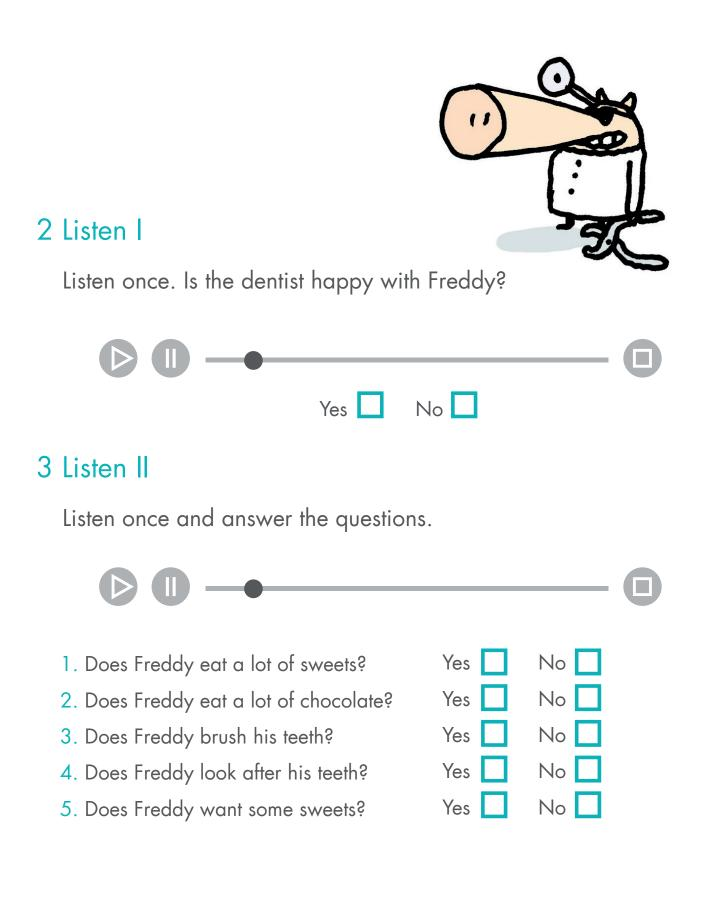
Match the words to the pictures (a-f).



24



Illustrations by Javier Vazquez

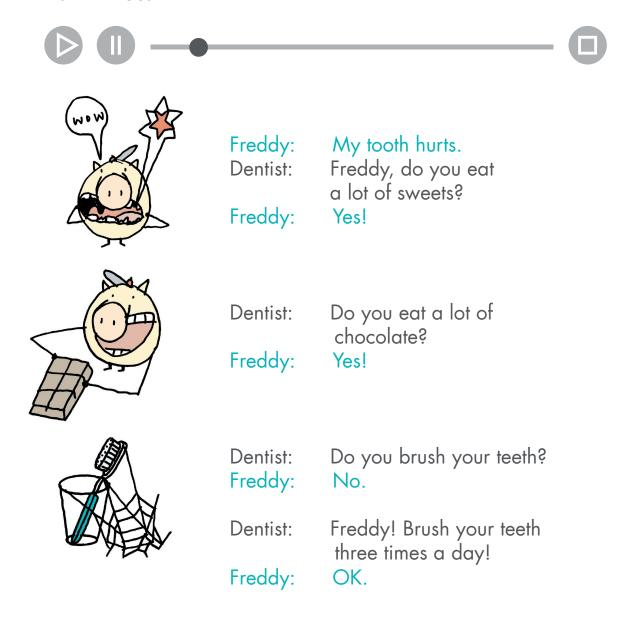





Freddy the Piggy The Dentist.

4 Tapescript

Freddy the Piggy is at the dentist's.








Dentist:	Sto
Freddy:	0

Stop eating so many sweets. OK.

Dentist:

Freddy:

Look after your teeth. Goodbye! Bye.



[outs	ide]
-------	------

Freddy:

Mum:

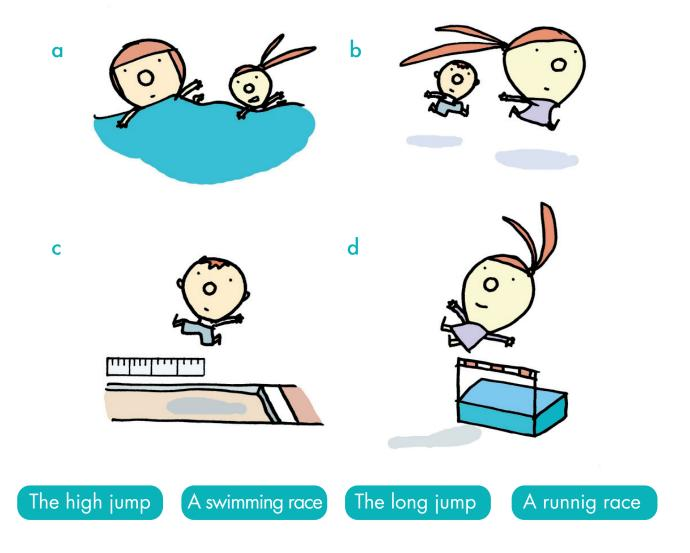
Mum, can I have some sweets,	,
please?	
No, Freddy! Go and brush	
your teeth!	



Patty the Pirate Sports Day.

1 Vocabulary

Match the sports events to the pictures (a-d).



2 Listen I

Listen once. Who wins the competition in the end?



3 Listen II

Listen again. Then, answer the questions. Write "Betty", "Patty" or "Marcus".



- 1. Who wins the swimming race?
- 2. Who wins the running race?
- 3. Who wins the long jump?
- 4. Who wins the high jump?
- 5. Who is the overall winner of the competition?



4 Tapescript




It's sports day on Patty's ship. Her friends Betty and Marcus are there.

It's time for the swimming competition. Ready, steady, go! And they're off. Betty is winning. Now Patty is winning. Now Betty is winning again. And the winner is... Betty. Hooray!

The next competition is the running race. Ready, steady, go! Marcus is winning. Now Betty is winning. Now Patty is winning. And the winner is... Patty. Hooray!


Next, it's time for the long jump. Betty jumps 1.5 metres. Patty jumps 2 metres. But Marcus jumps 2.2 metres. He's the winner. Hooray!





The last competition is the high jump. Who's going to win? The first person to jump is Patty. Yes, she's done it. Now it's Marcus' turn. Yes, he's done it. Now it's Betty's turn. Yes, she's done it.

Round two. The bar is 60cm high. It's Marcus' turn again. Oh, no, he's hit the bar. Bad luck Marcus! And now it's Betty's turn. Oh, no, she hits the bar too. Finally, it's Patty's turn. She's running. Now she's jumping. Yes, she's won! Patty is the winner. And the overall winner of today's competition is Patty! Well done, Patty!





Word Fun

How to remember words.

Words are very important. You need to learn lots of them when you learn a language. Here are some ideas to help you.

Part I 1 Important words

Some words are more important than other words. For example, the word "rain" is very common. And you can make lots of other words from the word "rain". For example:



Rainbow

Raincoat

Rainforest

2 Sentences

Write new words in your notebook. But always write these words in sentences. For example:

- a) Rainbow = There's a rainbow in the sky.
- b) Raincoat = I put on my raincoat.
- c) Rainforest = The monkey lives in a rainforest.







Part II

Some words are easy to learn. For example, the English word "education" is similar in Spanish (educación) and French (l'éducation). Other words are more difficult. But these ideas can help you.

a) Word sounds

Imagine you want to learn the word "whale". Think of a word that sounds like "whale" in English or in your own language. Then, make a sentence with this word.

For example, "The **whale** has a long **tail** ".

b) Funny sentences

You can also make a funny sentence with the word. For example: "William the whale is driving a car".

c) Pictures

Next, draw a picture of your funny sentence. This will really help you remember the word.



d) Repetition

Finally, repeat the sentence many times. Repetition is a good way of memorising things.

Good luck learning new words!



